





LUCAS FOX MADRID VOLUME OF SALES TRANSACTIONS

Source: Lucas Fox sales data





LUCAS FOX MADRID VALUE OF SALES TRANSACTIONS

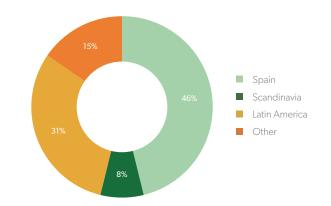
Source: Lucas Fox sales data

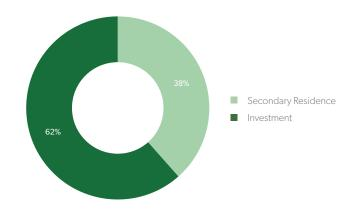




LUCAS FOX MADRID BUYER COUNTRY OF ORIGIN & MOTIVATION FOR PURCHASE

Source: Lucas Fox sales data



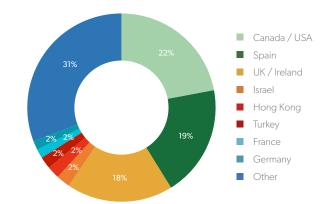






LUCASFOX.COM MADRID WEBSITE INTEREST

Source: Lucas Fox website data









VOLUME OF SALES TRANSACTIONS COMMUNITY OF MADRID AND SPAIN

Source: National Institute of Statistics





15.46%

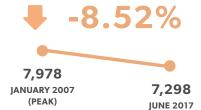


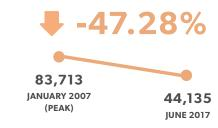
30,760 Q1 & Q2 2016

13.15%



208,282 Q1 & Q2 2016 235,672 Q1 & Q2 2017







5,919AVERAGE NUMBER OF TRANSACTIONS PER MONTH



39,279
AVERAGE NUMBER OF TRANSACTIONS PER MONTH

The figures for 2017 are provisional and may be subject to change.



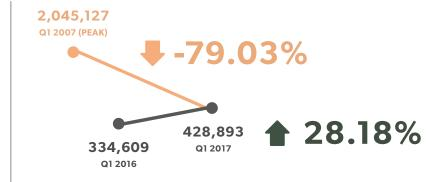




TOTAL VALUE OF SALES TRANSACTIONS COMMUNITY OF MADRID ('000 €)

Source: Spanish Department of Development









The figures for 2017 are provisional and may be subject to change.







PRIME MARKET VOLUME OF SALES TRANSACTIONS (OVER €900,000) MADRID AND SPAIN

Source: Spanish Department of Development





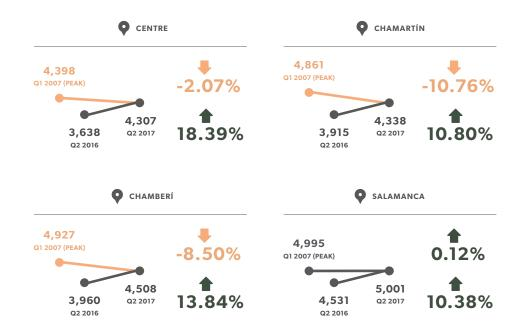






AVERAGE PROPERTY SALES PRICES (€/m²)

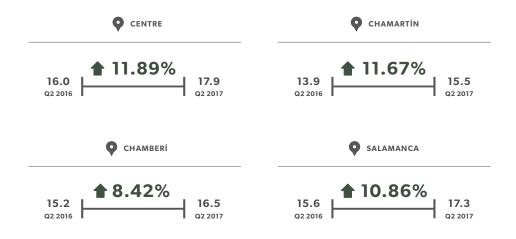
Source: Idealista

























The figures for 2017 are provisional and may be subject to change.

